



Financial Institution Data Match Program Handbook for Financial Institutions







Table of Contents

Executive Summary	 1
Historical Background & Program Summary	 2
General Provisions	 3
Financial Institution Match Procedure	 6
Use of Standardized Specifications and Reporting Methods	 6
Multistate Financial Institution (MSFI) Program	
In-state Financial Institution Program	
FIDM Calendar for 2001	
Changes in Reporting Methods, Service Providers, or Types of Media	 11
Financial Institution Levy Procedure	 12
Required Action by the Financial Institution	 12
Notice to the Obligor	 12
Reimbursement of Financial Institutions	 13
Financial Institution Data Match Agreement	 14
Invoice	
Information for 2002 Legislative Report	 16

Appendices

Appendix A - Financial Data Match Specification Handbook

Appendix B - Change Form

Appendix C - Levy Process Forms

Appendix D - Web Sites Related to FIDM

Appendix E - How to Get More Information about Minnesota's Child Support Program

i



Executive Summary

Introduction

Minnesota is implementing the Financial Institution Data Match program in 2001.

Federal welfare reform enacted in 1996 changed public assistance to promote self-sufficiency. To aid in the success of welfare reform, additional child support enforcement tools were mandated. One of these important tools is the Financial Institution Data Match (FIDM).

FIDM is an enforcement tool which allows child support offices to match noncustodial parents who owe delinquent child support with financial assets they own.

Minnesota families will benefit from FIDM. In Minnesota there are more than 77,000 noncustodial parents who meet the statutory criteria for the Financial Institution Data Match (FIDM) program. These noncustodial parents owe \$900 million in uncollected support that could benefit as many as 107,000 children. Our goal is to improve the lives of these children by collecting this money and paying it to families.

Purpose

The purpose of FIDM is to identify assets belonging to noncustodial parents who are delinquent in their child support obligations. Once identified, if all criteria under Minnesota Statutes, sections 552.04 and 552.06 are met, the account assets may be seized and applied to the child support arrears.

Financial Institution Steps for FIDM Implementation

- 1. Decide if data match will be done *by in-house data processing staff or a service provider*. Many financial institutions contract with reporting agents (also known as service agents, service providers, or transmitters) for Internal Revenue Service Form 1099 reporting. Since the specifications for FIDM are similar to the Form 1099 format, these reporting agents/transmitters may also be used to report data match information.
- 2. Decide which *data match methodology* to use (all accounts or matched accounts). The data matches are done by either of the two methods using data specifications approved by the U. S. Department of Management and Budget. Under Method One (all accounts method) the financial institution submits a file containing all open accounts. This file is matched against records of delinquent obligors. Under Method Two the financial institution receives a file containing records of delinquent obligors, matches the files against all open accounts, and submits a file of matched records to the:

Minnesota Financial Institution Data Match Program P. O. Box 64915 St. Paul, MN 55164-0915

Select the *media* for sending and receiving data to and from the FIDM Data Match Program. See page 11.



- 4. Identify a *contact person*(*s*) who will be responsible for the FIDM program within the financial institution. Child Support Enforcement Division (CSED) needs to know who will be responsible for the technical aspects of the data match process, the legal aspects of the levy on assets, and overall coordination of the FIDM program. Share a copy of this program guide for financial institutions with each contact person. Information about technical aspects begins on page 6, and information about the levy process is on page 12. The technical contact person will also need a copy of the *Office of Child Support Enforcement (OSCE) Financial Data Match Specification Handbook* available from OCSE's web site at: http://www.acf.dhhs.gov/programs/cse/fct/fidm/index.htm. Click on "Data Specs" and an Adobe Acrobat version of the Handbook will be displayed. The Data Specifications are also included as an Appendix to this document.
- 5. Complete the *FIDM Agreement*, including signature(s) of officers or executives of the financial institution, and return the signed form as directed.
- 6. *Start match process* according to your financial institution's selected Match Method and designated week as selected in the FIDM Agreement.

Historical Background & Program Summary

Federal welfare reform was designed to ensure that noncustodial parents take a fair share of the responsibility for the financial support of their children. Federal law, Public Law 104-193, the Personal Responsibility and Work Opportunity Reconciliation Act of 1996 (PRWORA), includes numerous enforcement tools intended to increase child support collections.

Federal law, 42 United States Code section 666 (a)(17)(A), requires each state, in cooperation with the financial institutions operating in that state, to develop and operate a data match program. Each financial institution doing business in the state will provide quarterly the name, record address, social security number, and other identifying information for each noncustodial parent who maintains an account at such institution and who owes past-due child support. The financial institution is required to encumber or surrender the assets of the delinquent obligor held by the institution in response to a notice of lien or levy issued by the child support agency.

Federal law, 42 United States Code section 666 (a)(17)(A)(i), modified PRWORA permits financial institutions operating in two or more states to elect to conduct the match through OCSE's Federal Parent Locator Service (FPLS). OCSE will conduct the data-matching program for multi-state financial institutions based on delinquent parent files submitted by state child support enforcement agencies. OCSE will turn the matches over to the appropriate state agency.

The 2000 Minnesota Legislature passed the law that defines Minnesota's requirements for FIDM. Under Minnesota Statutes, section 13B.06, the Minnesota Department of Human Services Child Support Enforcement Division (CSED), in coordination with representatives of the financial industry in Minnesota, is required to operate a quarterly financial institution data match program using automated data exchanges on the name, address, and social security number of each account holder to the maximum extent feasible. On a quarterly basis, CSED matches a list of child support obligors who are not in compliance with an order for support against the records of account holders at financial institutions to locate assets. CSED initiated a contract with Policy Studies Inc. (PSI) to manage the day-to-day operations of the FIDM program, the quarterly data exchange between the in-state financial institutions' files and CSED's files, and provide customer service and outreach services to financial institutions regarding the FIDM program.



When a matched record is received, CSED may issue a notice of levy to the financial institution if the statutory criteria of Minnesota Statutes, section 552.06, subd.1 are met.

Upon receipt of the levy, the financial institution places a hold on all the obligor's accounts, up to the amount of the child support levy, for 45 days. CSED notifies the obligor of the levy within three business days, at which time the obligor may file a contest motion of the levy. This contest motion must be filed within 30 days. In the event of a levy appeal, CSED will issue a notice to the financial institution to continue to hold the funds until the contest is resolved. The court must schedule the hearing to be heard within 10 days of the obligor's request. CSED will issue a notice to the financial institution regarding the hearing results. The financial institution will either release the accounts or remit the funds to CSED after 45 days.

General Provisions

Authority

- 42 United States Code section 666 (a)(17)
- Minnesota Statutes, section 13B.06
- Minnesota Statutes, sections 552.04 and 552.06



Definitions Under Minnesota Statutes, section 13B.06 and Minnesota Statutes, section 518.54

"Account" means a demand deposit account, checking or negotiable withdrawal order account, savings account, time deposit account, or money market mutual fund.

"Account information" means the type of account, the account number, whether the account is singly or jointly owned and in the case of jointly owned accounts the name and address of the nonobligor account owner is required if available.

"Financial institution" means any of the following that do business within the state:

- federal or state commercial banks, including savings and loan associations and cooperative banks
- federal and state chartered credit unions
- benefit associations
- life insurance companies
- safe deposit companies
- money market mutual funds

"Public Authority" means the public authority responsible for child support enforcement.

"Obligor" means an individual who is in arrears in court-ordered child support or maintenance payments, or both, in an amount equal to or greater than five times the obligor's total monthly support and maintenance payments.

"Support" means all payments or other obligations due and owing to the obligee pursuant to a support order, and may include but is not limited to, child support, medical insurance or other health care premiums, child care obligations, support alimony payments, and other obligations.

"Support order" means an order for the payment of support issued by a Minnesota court or by a court or administrative agency of another state.

Protection for Financial Institutions

Federal law, 42 United States Code section 666 (a)(17)(C), establishes that a financial institution shall not be liable under any federal or state law to any person for any disclosure of information to the State IV-D Agency for providing the required information covered in section 666 (a)(17)(A)(i). Similarly, financial institutions shall not be liable under federal or state law for encumbering or surrendering any assets they hold in response to a notice of lien or levy issued by the IV-D agency. In addition, financial institutions will not be held liable for any other action taken in good faith to comply with the requirements of section 666 (a)(17)(A).

Fees

- **Data match process.** The State child support agency may pay a reasonable fee to financial institutions conducting the financial institution data match, not to exceed the actual costs incurred by the institution. *Please refer to page 13, Reimbursement of Financial Institutions for an explanation of the fee.*
- **Levying account.** The financial institution may assess a fee not to exceed \$15 for each levied account. If the financial institution assesses a fee, the institution must deduct it from the account before surrendering the levied funds to CSED.



Penalties

Minnesota Statute, section 13B.06 address penalties for noncompliance as follows:

13B.06 Subd. 8. Failure to respond to request for information. The public authority shall send by certified mail a written notice of noncompliance to a financial institution that fails to respond to a first written request for information under this section. The notice of noncompliance must explain the requirements of this section and advise the financial institution of the penalty for noncompliance. A financial institution that receives a second notice of noncompliance is subject to a civil penalty of \$1,000 for its failure to comply. A financial institution that continues to fail to comply with this section is subject to a civil penalty of \$5,000 for the third and each subsequent failure to comply. These penalties may be imposed and collected by the public authority.

A financial institution that has been served with a notice of noncompliance and incurs a second or subsequent notice of noncompliance has the right to a contested case hearing under chapter 14. A financial institution has 20 days from the date of the service of the notice of noncompliance to file a request for a contested case hearing with the Minnesota Department of Human Services. The order of the administrative law judge constitutes the final decision in the case.

Access to Data

Minnesota Statute, section 13B.06 addresses access to data as follows:

13B.06. Subd. 6. Access to data. (a) With regard to account information on all account holders provided by a financial institution under subdivision 4, clause (1), the commissioner of human services shall retain the reported information only until the account information is compared against the public authority's obligor database. Notwithstanding section 138.17, all account information that does not pertain to an obligor listed in the public authority's database must be immediately discarded, and no retention or publication may be made of that data by the public authority. All account information that does pertain to an obligor listed in the public authority's database must be incorporated into the public authority's database. Access to that data is governed by chapter 13. Notwithstanding section 16D.06, data collected pursuant to this chapter is available for the collection of child support debt only and is not available for other debt collection activities undertaken by the state under chapter 16D.

(b) With regard to data on obligors provided by the public authority to a financial institution under subdivision 4, clause (2), the financial institution shall retain the reported information only until the financial institution's database is compared against the public authority's database. Data that does not pertain to an account holder at the financial institution must be immediately discarded, and no retention or publication may be made of that data by the financial institution.

The data supplied by financial institutions using *Method 1: All Accounts* will only be retained until the account information is matched against CSED's database of delinquent obligors. All unmatched account information will be deleted and/or destroyed after the match process is complete. Unmatched account information will not be retained or published or in any way made available to the public. CSED will incorporate only the matched information into its database and use it to collect child support debt. Access to this matched information is governed by the Minnesota Data Practices Act and specifically, Minnesota Statues, section § 13.46.

Further, with regard to the file of delinquent obligors that is provided to financial institutions selecting *Method 2: Matched Accounts*, the financial institution shall retain the reported information only until the financial institution's database is compared against the file of delinquent obligors. Data that does not pertain to an account holder at the financial institution must be immediately discarded, and no retention or publication may be made of that data by the financial institution. The original media file that is sent to the financial institution to conduct the match must be returned to PSI when the matched accounts file is submitted for the quarterly data match processing.



Financial Institution Data Match Procedure

Use of Standardized Specifications and Reporting Methods

Data matches are done by either of the following two methods using data specifications approved by the U. S. Department of Management and Budget (OMB Control Number 0970-0196) also known as *Financial Data Match Specification Handbook*. A copy of the file layouts are included as part of this document as Appendix A. The *Financial Data Match Specification Handbook* can also be downloaded from the OCSE web site at:

http://www.acf.dhhs.gov/programs/cse/fct/fidm/index.htm

Click on "Data Specs" and an Adobe Acrobat version of the Handbook will be displayed.

Under Method One (all accounts method) the financial institution submits a file containing all open accounts. The file is matched against records of delinquent obligors.

Under Method Two (matched accounts method) the financial institution receives a file containing records of delinquent obligors, matches the files against all open accounts, and submits a file of matched records.

Multistate Financial Institution(MSFI) Program

Multistate financial institutions must conduct data matches against their account records with each state in which they do business. MSFIs have the option to conduct their matches through OCSE or with individual states in which they do business. OCSE has distributed an Election Form that allows MSFIs to select the means of data transmission, reporting periods, and service providers if appropriate. The Election Form also allows MSFIs to opt out of the OCSE process in favor of participating with the individual states. For information on the Election Form and data match time lines, refer to OCSE's FIDM web site:

http://www.acf.dhhs.gov/programs/cse/fct/fidm/index.htm

In-State Financial Institution Program

CSED is required to enter into agreements with financial institutions doing business in Minnesota to conduct a quarterly data match. This includes MSFIs who opt out of the OCSE process in favor of participating in the Minnesota FIDM process. A copy of the Agreement form is included with this document.



Method One

Financial institutions submit files listing all account holders to State FIDM vendor, PSI.

PSI matches delinquent obligor records against account records sent by the financial solutions.

PSI sends matched account records to CSED daily.

CSED verifies that the child support arrears are still owed.

CSED issues levies on accounts to financial institutions and to account holders owing child support.

Financial institutions freeze funds in accounts up to the amount of the child support arrears and forward to CSED.

Method Two

CSED sends file of delinquent obligors to state FIDM vendor, PSI.

PSI sends file of delinquent obligors to financial institutions on their requested media type.

Financial institutions match the file from CSED against their account holder files.

Financial institutions send the files of all matched accounts (i.e. account holders who owe child support arrears) to PSI.

PSI sends matched account records to CSED daily.

CSED verifies that the child support arrears are still owed.

CSED issues levies on accounts to financial institutions and to account holders owing child support.

Financial institutions freeze funds in accounts up to the amount of the child support arrears and forward to CSED.

Shaded items indicate after data match is completed



Data Match Calendar

The Data Match calendar provides additional explanations about submitting files in either Method One or Method Two and the dates for submitting data files for quarterly matching in calendar years 2001, 2002 and 2003.

Method One - All Accounts

For Financial Institutions selecting Method One, institutions need to select a week of the quarter for submitting files to the Minnesota FIDM program for processing. The dates listed are the dates when the file needs to be **received** by the Minnesota FIDM program.

Quarterly Data exchange schedule for remainder of calendar year 2001

Week	4th Quarter 2001	
1st	October 1-5	
2nd	October 8-12	
3rd	October 15-19	
4th	October 22-26	
5th	October 29-November 2	
6th	November 5 - November 9	
7th	November 12-16	
8th	November 19-23	
9th	November 26-30	
10th	December 3-7	
11th	December 10-14	
12th	December 17-21	
13th	December 24-28	

Method Two - Matched Accounts

For Financial Institutions selecting Method Two, institutions can select the first half of the quarter or the second half of the quarter to conduct their quarterly matching. The dates listed are when the child support file will be sent to your institution and the dates when the matched accounts file should be received by the Minnesota FIDM program for processing.

2001	Child Support File will be sent to Financial Institutions the week of:	Matched Accounts file sent to FIDM no later than the week of:	Child Support File will be sent to Financial Institutions the week of:	Matched Accounts file sent to FIDM no later than the week of:
4th Quarter	October	November	November	December
	15-19	12-16	12-16	17-21

8



Method One - All Accounts

For Financial Institutions selecting Method One, institutions need to select a week of the quarter for submitting files to the Minnesota FIDM program for processing. The dates listed are the dates when the file needs to be **received** by the Minnesota FIDM program.

Quarterly Data exchange schedule for the calendar year of 2002

Week	1st Quarter 2002	2nd Quarter 2002	3rd Quarter 2002	4th Quarter 2002
1st	Dec. 31-Jan. 4	March 31-April 5	July 1-5	Sept. 30-Oct. 4
2nd	January 7-11	April 8-12	July 8-12	October 7-11
3rd	January 14-18	April 15-19	July 15-19	October 14-18
4th	January 21-25	April 22-26	July 22-26	October 21-25
5th	January 28- Feb. 1	April 29-May 3	July 29-August 2	Oct. 28-Nov. 1
6th	February 4-8	May 6-10	August 5-9	November 4-8
7th	February 11-15	May 13-17	August 12-16	November 11-15
8th	February 18-22	May 20-24	August 19-23	November 18-22
9th	Feb. 25-March 1	May 27-31	August 26-30	November 25-29
10th	March 4-8	June 3-7	September 2-6	December 2-6
11th	March 11-15	June 10-14	September 9-13	December 9-13
12th	March 18-22	June 17-21	September 16-20	December 16-20
13th	March 25-29	June 24-28	September 23-27	December 23-27

Method Two - Matched Accounts

For Financial Institutions selecting Method Two, institutions can select the first half of the quarter or the second half of the quarter to conduct their quarterly matching. The dates listed are when the child support file will be sent to your institution and the dates when the matched accounts file should be received by the Minnesota FIDM program for processing.

2002	Child Support File will be sent to Financial Institutions the week of:	Matched Accounts file sent to FIDM no later than the week of:	Child Support File will be sent to Financial Institutions the week of:	Matched Accounts file sent to FIDM no later than the week of:
1st Quarter	January	February	February	March
	14-18	18-22	18-22	25-29
2nd Quarter	April	May	May	June
	15-19	20-24	20-24	24-28
3rd Quarter	July	August	August	September
	15-19	19-23	19-23	23-27
4th Quarter	October	November	November	December
	14-18	18-22	18-22	23-27



Method One - All Accounts

For Financial Institutions selecting Method One, institutions need to select a week of the quarter for submitting files to the Minnesota FIDM program for processing. The dates listed are the dates when the file needs to be **received** by the Minnesota FIDM program.

Quarterly Data exchange schedule for the calendar year of 2003

Week	1st Quarter 2003	2nd Quarter 2003	3rd Quarter 2003	4th Quarter 2003
1st	Dec. 30-Jan. 3	March 31-April 4	June 30-July 4	Sept. 29-Oct. 3
2nd	January 6-10	April 7-11	July 7-11	October 6-10
3rd	January 13-17	April 14-18	July 14-18	October 13-17
4th	January 20-24	April 21-25	July 21-25	October 20-24
5th	January 27-31	April 28-May 2	July 28-August 1	October 27-31
6th	February 3-7	May 5-9	August 4-8	November 3-7
7th	February 10-14	May 12-16	August 11-15	November 10-14
8th	February 17-21	May 19-23	August 18-22	November 17-21
9th	February 24-28	May 26-30	August 25-29	November 24-28
10th	March 3-7	June 2-6	September 1-5	December 1-5
11th	March 10-14	June 9-13	September 8-12	December 8-12
12th	March 17-21	June 16-20	September 15-19	December 15-19
13th	March 24-28	June 23-27	September 22-26	December 22-26

Method Two - Matched Accounts

For Financial Institutions selecting Method Two, institutions can select the first half of the quarter or the second half of the quarter to conduct their quarterly matching. The dates listed are when the child support file will be sent to your institution and the dates when the matched accounts file should be received by the Minnesota FIDM program for processing.

2003	Child Support File will be sent to Financial Institutions the week of:	Matched Accounts file sent to FIDM no later than the week of:	Child Support File will be sent to Financial Institutions the week of:	Matched Accounts file sent to FIDM no later than the week of:
1st Quarter	January	February	February	March
	13-17	17-21	17-21	24-28
2nd Quarter	April	May	May	June
	14-18	19-23	19-23	23-27
3rd Quarter	July	August	August	September
	14-18	18-22	18-22	22-26
4th Quarter	October	November	November	December
	13-17	17-21	17-21	22-26



Media Types

Financial institutions may use any of the following media to submit their data files:

- 1.44MB 3.5" diskettes (ASCII)
- CD ROM (ASCII)
- 3480/3490 Cartridge (EBCDIC or ASCII)
- 9-track Round Reel (EBCDIC or ASCII)
- High density disks such as ZipDisks or SuperDisks
- 4 mm DDS4 tapes
- Paper lists

Minnesota FIDM Program Contacts

Financial institutions may contact the FIDM operations vendor, Policy Studies Inc., for more information about submitting their files and media types:

Minnesota Financial Institution

Data Match Program Phone: 651-293-1499
PO Box 64915 Toll-free: 1-866-879-0200
St. Paul, MN 55164-0915 Fax: 651-222-4599

Contacts:

Dawn Gelle Jim Moench

Program Manager Outreach Coordinator

Phone: (651) 293-1499 ext. 100 Phone: (651) 293-1499 ext. 200 Toll-free: 1-(866) 879-0200 ext. 100 Toll-free: 1-(866) 879-0200 ext. 200 Email: dgelle@policy-studies.com Email: jmoench@policy-studies.com

Changes in Reporting Methods, Service Providers or Types of Media

In-state financial institutions and MSFIs who opt out of the OCSE process may record changes in reporting methods, service providers, or types of media by completing CSED's Change Form included in this document as Appendix B. Only one method change per year will be allowed.



Financial Institution Levy Procedure

Authority

- Minnesota Statutes, section 13B.06
- Minnesota Statutes, sections 552.04 and 552.06

Levy of Assets in Financial Institutions For Collection of Support

CSED is authorized to issue a Notice of Levy for accounts maintained by an obligor in financial institutions to collect past-due support in cases where a child support arrearage equals or exceeds five times the monthly support obligation, the obligor has failed to make full payments required by a previously executed payment agreement, and where the arrearages have already been submitted for offset against federal or state tax refunds.

Property Subject to the Levy

Any accounts maintained by an obligor in a financial institution are subject to the levy.

Levying on Joint Accounts

Joint accounts are subject to levy.

Required Action by the Financial Institution

Upon receipt of the Notice of Levy, the financial institution must:

- 1. Immediately freeze funds in all accounts in which the obligor has an interest, up to the amount of the past-due support indicated in the *Notice of Levy Action* (Appendix C, page 36); and
- 2. Hold the encumbered funds for 45 calendar days from the date of receipt of the levy. The institution must suspend any and all activity with respect to, and payments from, any and all accounts of the obligor up to the amount levied. The suspension (holding period) must continue for 45 days. Additional deposits may be made into the account(s) during the 45 day holding period. These funds are excluded from the levy action and may be withdrawn even if the account balance at date of the receipt of the levy was less than the amount requested in the levy.
- 3. Surrender the encumbered funds to CSED after 45 days unless otherwise notified by CSED.

CSED will pay the financial institution \$15 for each levied account the month following issuance of the *Notice of Levy Action.* CSED will send one check to each financial institution regardless of how many levy requests were made to that financial institution in the previous month.

Notice to the Obligor

CSED will notify the obligor that a levy has occurred within three business days after the *Notice of Levy Action* is sent to the financial institution. This notice will include information regarding how to claim exemptions, contest the levy, and prevent future levies.

The obligor must file an exemption claim within 20 days or file a contest motion in court within 30 days. If contested, a hearing must be held within 10 days of obligor's request.

CSED will immediately notify the financial institution if a contest motion is filed. The financial institution will continue to hold the funds until notified of the results of the hearing (even if after 45 days).

Upon issuance of an order, CSED will immediately notify the financial institution of results. The financial institution will release accounts designated as exempt and/or release funds to CSED after 45 days expires.



Reimbursement of Financial Institutions

In accordance with federal law, 42 United States Code section 666 (a)(17)(B) and Minnesota Statutes, section 13B.06, subdivision 7, a financial institution may charge and collect a fee from the public authority for providing account information to the public authority. The Department of Human Services may pay a financial institution up to \$150.00 each quarter if the Department and the financial institution have entered into a signed agreement that complies with federal law.

Payment of the fee is limited by the amount of the appropriation for this purpose. If the appropriation is insufficient, or if fund availability in the fourth quarter would allow payments for actual costs in excess of \$150.00 per quarter, the Department will prorate the available funds among the financial institutions that have submitted claims for the fee.

Procedure for Requesting Reimbursement

As per the statute, the amount the Department of Human Services may pay a financial institution per quarter is \$150.00. Financial institutions must submit an invoice for their quarterly data matching within 15 days from the end of each calendar quarter. The financial institution will be reimbursed for their actual costs of performing the data match for the Department of Human Services. If a financial institution's actual costs incurred are less than \$150.00, the financial institution must submit an invoice for the actual cost of performing the data match.

The pages that follow are sample pages for reference that provide copies of the Agreement, Invoice and Information for the 2002 Legislative Report.

Exhibit 1 is the Financial Institution Data Match Agreement. An agreement between the State of Minnesota, Department of Human Services, Child Support Enforcement Division and each financial institution must be signed and effective before any exchange of data files can occur. A copy of the agreement is included with this Handbook. On the agreement, first indicate your method choice and your selected week or half of the quarter for submitting your financial institution's data file. *(Please refer to page 8 for a data match and method choice schedule.)* Second, either sign the agreement or have a representative from your financial institution sign the agreement. Last, return the agreement to the:

Minnesota Financial Institution Data Match Program P.O. 64915 Saint Paul, MN 55164-0915

Exhibit 2 is the Invoice. Please use this invoice form each quarter when submitting requests for reimbursement. A copy of this invoice is included with the Agreement. Please fill in the following items on the invoice form: date submitted, quarter ended, name of service bureau and fee amount if your institution uses a service bureau or salary and fringe and non-salary expenditures if your institution processes these requests internally, and the total quarterly match/extract costs. *Refer to Exhibit 3, item 2 for a Data Matching/Extract cost formula.* Invoices for reimbursement should be sent to:

FIDM Invoice Clerk DHS --CSED 444 Lafayette Road St. Paul, MN 55155-3846

Exhibit 3 is the Information for 2002 Legislative Report. Please use this form to document start-up costs and the quarterly data match costs. This information will be provided to the Minnesota State Legislature in the next session. On this form, please fill in the following items: date submitted, quarter ended, the quarter the start-up costs were incurred-- if any, the start-up cost items, a dollar amount of those costs, and last, all items requested under item 2, Data Matching/Extract Costs. Please return this document to:

FIDM Invoice Clerk DHS --CSED 444 Lafayette Road St. Paul, MN 55155-3846



Exhibit 1

Minnesota Department of Human Services Child Support Enforcement Division FINANCIAL INSTITUTION DATA MATCH AGREEMENT

Financial Institution: Payment address:	
City, State, zip Contact person:	Federal Tax I.D. No.: Minn. Tax I.D. No.:
Phone number:	Willin. Tax I.D. No
Fax number:	
(Name of Financial Institution) agrees to coope Data Match (FIDM) Program as provided by fe	erate on a quarterly basis with the Financial Institution ederal law and Minn. Stat. §13B.06.
maximum allowable quarterly reimbursement	or its actual costs of complying with this section. The shall be based upon the lesser of the verified actual submitted with a FIDM invoice within fifteen days of
Legislature for this purpose. If the appropriation quarter would allow payments for actual costs	ne amount appropriated by the Minnesota State ion is insufficient, or if fund availability in the fourth in excess of \$150.00, the Commissioner of Human ing the Financial Institutions that have submitted a
	as not made funds available, or, if those funds have l Institution will be notified. This document will
Method of Reporting Method 1 (All Accounts) Selected w	/eek
Method 2 (Matched Accounts) Select first	½ of the quarter or second ½ of the quarter
Authorized Signature, Financial Institution	Wayland Campbell
Title:	Division Director
Date:	Date:
Return both completed agreement form Minnesota FIDM Program P.O. Box 64915 St. Paul, MN 55164-0915	is to:



Exhibit 2

Name of FI	Date Submitted:
Address 1	
Address	Quarter Ended:
City State 7IP	

INVOICE

Minnesota Department of Human Services Child Support Enforcement Division FINANCIAL INSTITUTION DATA MATCH AGREEMENT

Quarterly Matching Expense

			
If you	ur institution uses a Service Bure	au, please complete the following:	
a.	Name of Service Bureau		
b.	Service Bureau fee for FIDM	processing \$	
If you	ur institution does not use a Serv	ce Bureau, please complete the following:	
a.	Salary and Fringe	\$	
b.	Non-salary Expenditures	\$	
Total	l Quarterly Match/Extract Costs	\$	
	ncial Institutions are responsible as for twenty-seven (27) months.	or maintaining detail schedules supporting these expenditur	e
Invoi	ices should be sent to:		
DHS 444 L St. Pa	A Invoice Clerk -CSED .afayette Road aul, MN 55155-3846		
	CSED Accounting Information:		
		Amount:	
	y:	Doc. ID#	
		Pay. #:	
Funa : Org.#:	#:	Date:	
UIE.TT.			



Exhibit 3

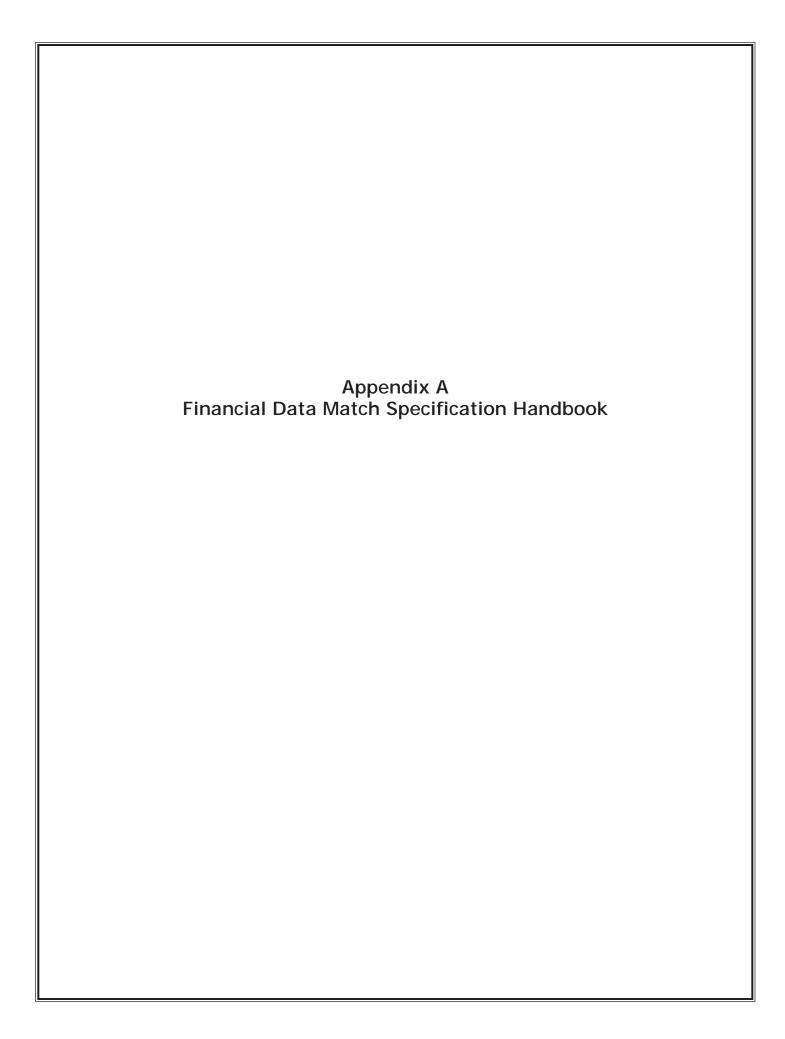
Name of FI	Date submitted:
Address 1	
Address 2	Quarter ended:
City, State Zip	
	The quarter start-up costs were incurred:

INFORMATION FOR 2002 LEGISLATIVE REPORT

Minnesota Department of Human Services Child Support Enforcement Division FINANCIAL INSTITUTION DATA MATCH AGREEMENT

The Department of Human Services is required to submit a report to the Minnesota Legislature regarding the adequacy of the funds available for compensating financial institutions for the actual costs of performing child support data matches (See Special Session Laws 2001, Chapter 9, Article 12, Section 1). The data you provide below will assist the Department in preparing the report.

	Cost \$\$	
sts	\$ \$ \$	
 2. Data Matching/Extract Costs: a. Labor time to process match/extract: b. Hourly labor rate, including fringe benefits Total labor cost to process match/extract 		
plies cost	\$ \$ \$	
ocument to:		
Amount:		
Doc. ID# Pay. #:		
	tract: age benefits tch/extract plies cost	



Financial Data Match Specifications Handbook

(As of August 1, 2001)

Table of Contents	Page
Introduction and Participation	2
Exchanging Data Match Information	3
The "A" Record: Financial Institution Information for All Filers	4
Method One, The All Accounts Method	7
Method One "B" Record	8
Method One "T" Record	10
Method Two, The Matched Accounts Method	11
The Inquiry File: Specifications for Files to Be Given to Financial Institutions	
for Data Matching	12
The Match File: Specifications for Files to Be Given to State by Financial Institutions	14
Method Two "B" Record	14
Note for Method Two Filers Regarding Primary and Secondary SSN Matching	18
Method Two "T" Record	18
How to Report No Matches Found	19
Combined 1099/Data Match Under Method One Filing	20
Common Data Match Errors	21

Background

The **Personal Responsibility and Work Opportunity Reconciliation Act of 1996** (PRWORA) makes it more important than ever that children and their custodial parents receive the child support to which they are entitled, as the Act places time limits on the receipt of welfare assistance. To assist in this effort, the child support enforcement requirements of PRWORA mandate that each State implement a quarterly matching of delinquent non-custodial parents to the accounts maintained at financial institutions. This Handbook establishes the Specifications to be used to conduct this matching.

Introduction

All Data Match filers are to use these Specifications for the reports filed in calendar year 1998. For a general explanation of the institutions and financial assets subject to Data Match reporting, please refer to the Federal Office of Child Support (OCSE) Action Transmittal 98-07, and the Data Match law of the State(s) in which you do business.

"State" is defined below as the State Data Match Reporting Site(s) to which your institution will file reports.

Participation

Check with your State for available reporting options. Many States offer two reporting methods. In those States, each financial institution subject to the Data Match laws must notify the State as to which of the two reporting methods will be used to report Data Match information. The description of each method follows.

Method One (All Accounts Method)

Institutions may elect to submit to the State a file identifying all open accounts by April 30, and quarterly thereafter. Certain States may require only one All Account tape to be filed in the first quarter of the year, followed by quarterly updates of accounts opened and closed. Please check with your State for this information.

Institutions electing Method One may also elect to treat their required Form 1099 filing as part of their obligation under the Data Match Program, making modifications in their 1099 filing to meet Data Match requirements. These institutions are then required to submit a supplemental report containing account information not included in the 1099 file.

Method Two (Matched Accounts Method)

Institutions may elect to match a file supplied by the State, not more than quarterly, against all accounts maintained at that institution. The file will be submitted to the person designated by the institution. It is to be returned with the Match File or No Match report after processing. Institutions electing this option must report information required by the Department on all accounts at the institution maintained by persons on the State's Inquiry File. These reports must be submitted within 30-45 days of receiving the Inquiry File.

Reporting Agents

Many financial institutions contract with Reporting Agents (also known as Service Agents, Service Providers, or Transmitters) for Internal Revenue Service Form 1099 reporting. As these Specifications are similar to the Form 1099 format, these Reporting Agents may be used to report Data Match information. An institution electing Method Two that designates a Reporting Agent to receive, process and report Data Match information on its behalf must inform the State of this designation. This is to ensure the confidentiality of the information on the State Inquiry File.

Anytime an institution wishes the State to send the Inquiry File to a recipient whose Tax Identification Number (TIN) is different from the institution, the State must be notified.

Exchanging Data Match Information

Electronic Data Transmission is highly a desirable method of sharing Data Match information, yet there are few States or institutions currently capable of utilizing this method of exchanging data. Please check with your State for the availability of electronic filing.

These specifications are for magnetic 9-track tape, and 18-track IBM 3480 and 3490 cartridges. These are the current financial industry standards used to report large amounts of tax data on Form 1099. The general specifications for these media (parity, density, etc.) are to be found in IRS Publication 1220, *Specifications for Filing Forms 1098, 1099, 5498 and W-2G Electronically or on Magnetic Media.* Please consult with your State for any other acceptable forms of magnetic media.

These specifications apply specifically to the files and reports named below. These will hereafter be called:

- Account Tapes. Files submitted to the State listing all accounts of the financial institution under the option provided by Method One, the All Accounts Method. This includes the supplemental file from institutions that have elected to include their annual Form 1099 filing as part of their Data Match reporting. (For further information, please refer to *Combined 1099 Data Match Filing* in this Handbook.)
- Account Update Files. Files submitted to the State reporting new, changed, or recently closed accounts which supplement or update information previously filed under Method One, the All Accounts Method.
- **Inquiry File.** Files sent by the State to financial institutions electing to report under Method Two, the Matched Accounts Method. This file contains a list of persons which the institution will match against its records.
- Match Tapes. The files submitted to the State of accounts matched under Method Two, where the State has supplied the institution with an Inquiry File.

All Magnetic Media files submitted to the State under the Data Match Program will contain only three types of records, which are similar in character to those on 1099 files.

"A" Financial Institution Record
"B" Account Owner Record

"T" Total Record

These records are defined in this publication. Many of the field definitions match those used by the IRS in the 1997 Publication 1220 for Form 1099INT/DIV reporting.

These Specifications have been written to allow institutions to copy and modify existing Form 1099 programs, rather than create an entirely new layout. To minimize programming, certain Form 1099 fields are permitted in these Specifications, and are designated as "Optional."

Caution: Institutions copying existing 1099 programs to begin programming Data Match files must be sure to copy from the <u>Tax Year 1997</u> IRS Publication 1220 for Form 1099 reporting. Beginning in Tax Year 1998, Publication 1220 underwent extensive changes and cannot be copied directly to produce a Data Match reporting layout.

These record layouts are used for all accounts which the financial institution must report under the Data Match Program, including those not reportable to the IRS under the 1099 program.

In consideration of Year 2000 concerns, these Specifications follow the format of the Federal Information Processing Standard (FIPS) Publication 4-1, *Representation for Calendar Date and Ordinal Date for Information Exchange* issued by the National Institute of Standards and Technology, and the latest Year 2000 Reporting Standards of the U.S. Treasury Department.

Publication 4-1 may be obtained from the Federal Department of Commerce, National Institute of Standards and Technology, Computer Systems Laboratory, Gaithersburg, MD 20899, telephone (301) 975-3058.

"A" Record: Financial Institution Information

The "A" Record will be used by <u>all</u> filers regardless of the reporting method chosen. Separate "B" Record layouts for each reporting method follow.

001 1 002-003 2 004-006 3 007-015 9 016-019 4 020-025 6	Record Type Blanks Tape Reel Seq. Number Institution TIN Institution Name Control Year and Month	Constant "A" (Optional) (Optional) CCYYMM. For Method One, enter the date the file is created. For Method Two, enter the date from positions 002-007 of the "D"
004-006 3 007-015 9 016-019 4	Tape Reel Seq. Number Institution TIN Institution Name Control	(Optional) CCYYMM. For Method One, enter the date the file is created. For Method Two, enter the date from positions 002-007 of the "D"
007-015 9 016-019 4	Institution TIN Institution Name Control	(Optional) CCYYMM. For Method One, enter the dat the file is created. For Method Two, enter the date from positions 002-007 of the "D"
016-019 4	Institution Name Control	CCYYMM. For Method One, enter the dat the file is created. For Method Two, enter the date from positions 002-007 of the "D"
		CCYYMM. For Method One, enter the dat the file is created. For Method Two, enter the date from positions 002-007 of the "D"
020-025 6	Year and Month	the file is created. For Method Two, enter the date from positions 002-007 of the "D"
		the date from positions 002-007 of the "D"
		*
		D I C II T T TTI
		Record from the Inquiry File.
026-031 6	Blanks	
032 1	Test/Corr Indicator	(Optional)
033 1	Service Bureau Indicator	(Optional)
034-041 8	Blanks	(Optional)
042-043 2	Mag Tape Indicator	(Optional)
044-048 5	Blanks	
049 1	Foreign Corporation Indicator	(Optional)
050-089 40	Institution Name	Institution name for levy service
090-129 40	Second Institution Name	(Optional)
	(or Transfer Agent)	
130 1	Transfer Agent Indicator	(Optional)
131-170 40	Institution Street Address	Address to which a levy should be mailed
171-199 29	Institution City	Address to which a levy should be mailed
200-201 2	Institution State	Address to which a levy should be mailed
202-210 9	Institution Zip Code	Address to which a levy should be mailed
211-219 9	Reporting Agent/Transmitter TIN	
220-290 71	Reporting Agent/Transmitter Name	
291-330 40	Transmitter Street Address	
331-359 29	Transmitter City	
360-361 2	Transmitter State	
362-370 9	Transmitter Zip Code	
371 1	Data Match File Indicator	
372-420 49	Blanks	
"A" Position Size	Description	
004-006 3	Tape Reel Sequence Number	(Optional)

This field is for the convenience of institutions filing multiple tapes. Enter the reel sequence number incremented by 1 for each tape or diskette on the file starting with 001. This field is not relevant to Data Match, and may be left blank.

007-015 9 Institution TIN

Must be the valid nine-digit Taxpayer Identification Number assigned to the payer. Do not enter blanks, hyphens, or alpha characters.

016-019 4 Institution Name Control (Optional)

The Payer Name Control and he obtained only from the mail lobel on the Payers 1000 that is registed to most recover each

The Payer Name Control can be obtained only from the mail label on the Package 1099 that is mailed to most payers each December. If a Package 1099 has not been received or the Payer Name Control is unknown, this field must be blank filled.

020-025 6 Year and Month

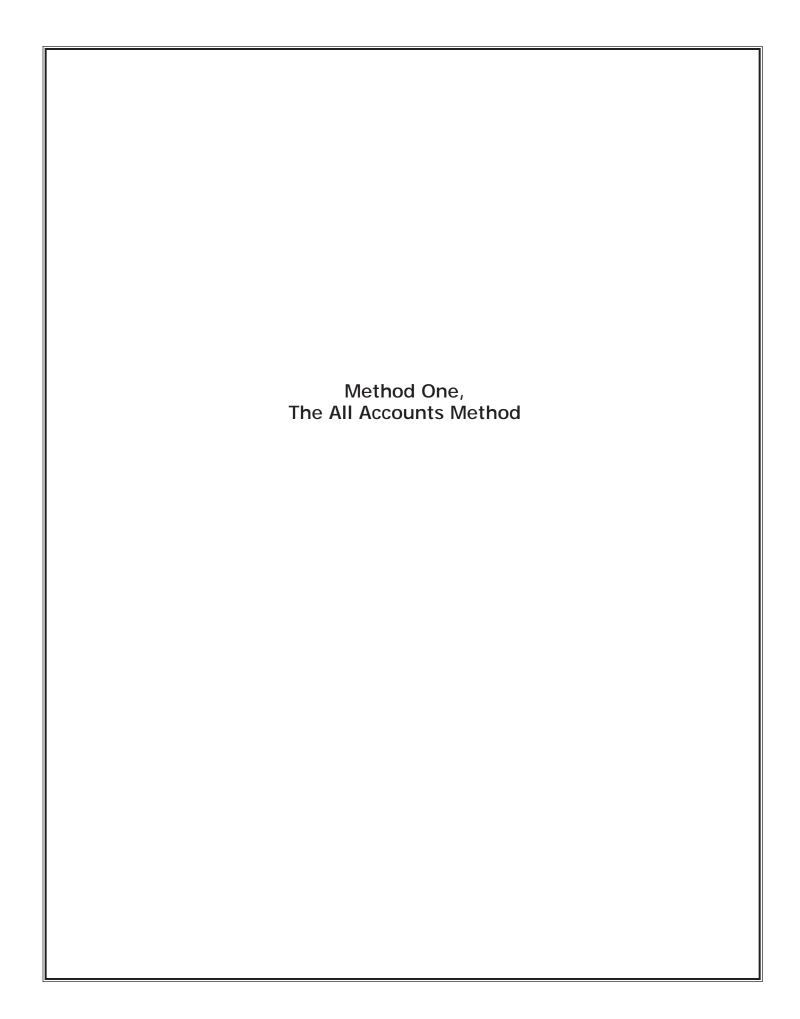
For Method One, enter the year and month (in the century format) the file is generated. For Method Two, enter in the century format, the date the Inquiry File was generated from the "D" Record. For example, April, 1998 would be entered as: "199804"

032	1	Test/Corr Indicator	(Optional)
Where allo	wed, enter a "T	' if this is a test file, otherwise, enter bl	ank.
033	1	Service Bureau Indicator	(Optional)
			orepare and/or submit Data Match information. A parent
	ubmitting data f	or a subsidiary is not considered a Serv	
042-043	2	Magnetic Tape Indicator	(Optional)
Enter the le	etters "LS" if yo	u are filing a magnetic tape or cartridge	e, otherwise, leave blank.
049	1	Foreign Corporation Indicator	(Optional)
Enter a "1"	if the financial	institution is a foreign corporation. If r	not, enter a blank. A Foreign corporation is any corporation
organized o territories.	or created other	than in or under the laws of the Unites	States, any of its States, the District of Columbia, or
territories.			
050-089	40	Institution Name	
		ution whose TIN appears in positions (ocessing. This is especially important f	007-015 of this "A" Record. Enter the name to be used by
Tie State 10	i proper ievy pr	occssing. This is especially important i	of flutual funds.
090-129	40	Second Institution Name (or T	Fransfer Agent) (Optional)
If the Trans	sfer Agent Indic		ro) signifying there is no Transfer Agent, this field may be
			osition 130 contains a "1," this field may contain the name
			latch, but this information will be accepted from
institutions	that modify the	ir Form 1099 programming for Data M	latch reporting. Fill unused positions with blanks.
130	1	Transfer Agent Indicator	(Optional)
			sfer Agent is used by institutions to pay certain taxes.
_	_		ion will be accepted from institutions that modify their
Form 1099	programming f	or Data Match reporting. Fill unused po	ositions with blanks.
131-170	4	Institution Street Address (Add	dress for Levy Service)
			for Internal Revenue Service 1099 reporting, particularly
	-	-	uthorized to receive a State levy served upon your
institution.		,	J
211-219	9		
		Reporting Agent/Transmitter	TIN
	e the valid nine	Reporting Agent/Transmitter ' -digit Taxpayer Identification Number	
This must b		-digit Taxpayer Identification Number	assigned to the Reporting Agent/Transmitter filing the
This must b report. This	s is for both Met	-digit Taxpayer Identification Number	assigned to the Reporting Agent/Transmitter filing the Agents/Transmitters. For Method Two filers, this TIN
This must b report. This would belor	s is for both Men	e-digit Taxpayer Identification Number thou One and Method Two Reporting Adesignated to receive the Data Match Ir	assigned to the Reporting Agent/Transmitter filing the Agents/Transmitters. For Method Two filers, this TIN inquiry Tape on an institution's behalf.
This must b report. This would belor This TIN m	s is for both Meang to the agent on the agent on the agent on the one of the	e-digit Taxpayer Identification Number thod One and Method Two Reporting Adesignated to receive the Data Match Irentered on the State Magnetic Media Transcription.	assigned to the Reporting Agent/Transmitter filing the Agents/Transmitters. For Method Two filers, this TIN inquiry Tape on an institution's behalf.
This must b report. This would belor This TIN m	s is for both Meang to the agent on the agent on the agent on the one of the	e-digit Taxpayer Identification Number thod One and Method Two Reporting Adesignated to receive the Data Match Irentered on the State Magnetic Media Transcription.	assigned to the Reporting Agent/Transmitter filing the Agents/Transmitters. For Method Two filers, this TIN inquiry Tape on an institution's behalf.
This must be report. This would below This TIN mecharacters.	s is for both Meang to the agent of the agent of the one of the on	e-digit Taxpayer Identification Number thod One and Method Two Reporting Adesignated to receive the Data Match Irentered on the State Magnetic Media Transcription.	assigned to the Reporting Agent/Transmitter filing the Agents/Transmitters. For Method Two filers, this TIN nequiry Tape on an institution's behalf. ransmitter Report. Do not enter hyphens or alpha orting Agent/Transmitter TIN are the same, enter blanks.
This must be report. This would below This TIN mecharacters.	s is for both Metong to the agent on the agent on the agent on the first the Institution 71	e-digit Taxpayer Identification Number thod One and Method Two Reporting Adesignated to receive the Data Match Ir entered on the State Magnetic Media To TIN (positions 007-015) and the Reporting Agent/Transmitter I	assigned to the Reporting Agent/Transmitter filing the Agents/Transmitters. For Method Two filers, this TIN nequiry Tape on an institution's behalf. ransmitter Report. Do not enter hyphens or alpha orting Agent/Transmitter TIN are the same, enter blanks.
This must be report. This would below This TIN mecharacters. 220-290 This is not a	s is for both Metong to the agent on the agent on the agent on the first the Institution 71	e-digit Taxpayer Identification Number thod One and Method Two Reporting Adesignated to receive the Data Match Interest on the State Magnetic Media Ten TIN (positions 007-015) and the Reporting Agent/Transmitter Institution Name (positions 050-089) are	assigned to the Reporting Agent/Transmitter filing the Agents/Transmitters. For Method Two filers, this TIN aquiry Tape on an institution's behalf. ransmitter Report. Do not enter hyphens or alpha orting Agent/Transmitter TIN are the same, enter blanks. Name.
This must be report. This would below This TIN mecharacters.	s is for both Merng to the agent of the agent of the one of the Institution of the Institution of the Institution of the Instituted if the Instituted instituted in the Instituted	e-digit Taxpayer Identification Number thod One and Method Two Reporting Adesignated to receive the Data Match Ir entered on the State Magnetic Media To TIN (positions 007-015) and the Reporting Agent/Transmitter I	assigned to the Reporting Agent/Transmitter filing the Agents/Transmitters. For Method Two filers, this TIN aquiry Tape on an institution's behalf. ransmitter Report. Do not enter hyphens or alpha orting Agent/Transmitter TIN are the same, enter blanks. Name.
This must be report. This would below This TIN mecharacters. 220-290 This is not a	s is for both Metagent of the agent of the agent of the one of the Institution of the Institution of the Instituted if t	e-digit Taxpayer Identification Number thod One and Method Two Reporting Adesignated to receive the Data Match Ir entered on the State Magnetic Media To TIN (positions 007-015) and the Reporting Agent/Transmitter Institution Name (positions 050-089) ar Data Match File Indicator	assigned to the Reporting Agent/Transmitter filing the Agents/Transmitters. For Method Two filers, this TIN aquiry Tape on an institution's behalf. ransmitter Report. Do not enter hyphens or alpha orting Agent/Transmitter TIN are the same, enter blanks. Name.
This must be report. This would below this TIN mecharacters. 220-290 This is not a series of the se	s is for both Metagent of the agent of the agent of the institution of the Institution of the Instituted is a submitted is a	e-digit Taxpayer Identification Number thod One and Method Two Reporting Adesignated to receive the Data Match Ir entered on the State Magnetic Media To TIN (positions 007-015) and the Reporting Agent/Transmitter Institution Name (positions 050-089) ar Data Match File Indicator	assigned to the Reporting Agent/Transmitter filing the Agents/Transmitters. For Method Two filers, this TIN inquiry Tape on an institution's behalf. ransmitter Report. Do not enter hyphens or alpha orting Agent/Transmitter TIN are the same, enter blanks. Name. nd Reporting Agent/Transmitter Name are the same.
This must be report. This would below this TIN mecharacters. 220-290 This is not a mecharacter this is not a mechanical thickness the mechanical transfer this is not a mechanical transfer transfer transfer this is not a mechanical transfer tran	s is for both Metagent of the agent of the agent of the institution of the Institution of the Institution of the Instituted is a seand is remitting the institution of the Instituted is a seand is remitting the Instituted is a seand is remitting the Institute of	Reporting Agent/Transmitter Reporting Number (position Number Name (positions 050-089)) are match tape (M); the institution has elegalist of those accounts owned by per neglected on the State Magnetic Media Tentro TIN (positions 007-015) and the Reporting Agent/Transmitter Institution Name (positions 050-089) are match tape (M); the institution has elegalist of those accounts owned by per	rassigned to the Reporting Agent/Transmitter filing the Agents/Transmitters. For Method Two filers, this TIN inquiry Tape on an institution's behalf. ransmitter Report. Do not enter hyphens or alpha orting Agent/Transmitter TIN are the same, enter blanks. Name. nd Reporting Agent/Transmitter Name are the same. exted Method Two, has matched its accounts to a State is sons on that Inquiry File.
This must be report. This would below this TIN metharacters. 220-290 This is not a metharacter is not a metharacter. A = The file of the thick this is not a metharacter.	s is for both Merng to the agent of the agent of the institution of the Institution of the Institution of the Institution of the Instituted is a submitted in the submitted is a submitted in the submitted in the submitted is a submitted in the	Reporting Agent/Transmitter Re	assigned to the Reporting Agent/Transmitter filing the Agents/Transmitters. For Method Two filers, this TIN aquiry Tape on an institution's behalf. ransmitter Report. Do not enter hyphens or alpha orting Agent/Transmitter TIN are the same, enter blanks. Name. nd Reporting Agent/Transmitter Name are the same.
This must be eport. This would below this TIN metharacters. 220-290 This is not a series of the ser	s is for both Merng to the agent of the agent of the institution of the Institution of the Institution of the Institution of the Instituted is a submitted in the submitted is a submitted in the submitted in the submitted is a submitted in the	Reporting Agent/Transmitter Reporting Number (position Number Name (positions 050-089)) are match tape (M); the institution has elegalist of those accounts owned by per neglected on the State Magnetic Media Tentro TIN (positions 007-015) and the Reporting Agent/Transmitter Institution Name (positions 050-089) are match tape (M); the institution has elegalist of those accounts owned by per	Agents/Transmitters. For Method Two filers, this TIN analysis and an institution's behalf. Transmitter Report. Do not enter hyphens or alpha orting Agent/Transmitter TIN are the same, enter blanks. Name. The Reporting Agent/Transmitter Name are the same.

U = The file submitted is a quarterly Account Update File (U); in States where permitted, an institution that has elected Method One may have the option to submit a quarterly tape to update the first quarter account tape, identifying those

accounts opened and closed in the prior quarter.

72-420	49	Blanks	
		inue to the next section, the Method One	
lers should	skip to the section	n entitled Method Two, The Matched Acc	counts Method.



Method One, The All Accounts Method Method One "B" Record

This record layout is for filers electing Method One, the All Accounts Method of reporting Data Match information.

"B" Record	Size	Description	Comments/Format
001	1	Record Type	Constant "B"
002-007	6	Year and Month	CCYYMM From "A" Record position 020-025
008-011	4	Payee Last Name Control	First 4 letters or non-blank characters
012-014	3	Blanks	
15-023	9	Payee SSN	
24-043	20	Payee's Account Number	
44-060	17	Blanks	
61-160	100	Account Full Legal Title	(Optional)
61	1	Payee Foreign Country Indicator	"1" = foreign (Optional)
62-201	40	1st Payee Name	
02-241	40	2nd Payee Name	
42-281	40	1st Payce Street Address	
82-310	29	1st Payee City	
11-312	2	1st Payee State	
13-321	9	1st Payee Zip Code	
22-350	29	Blanks	
51-357	7	Account Balance	Numeric, whole dollars, sign trailing. Zeroes are required if position $361 = 0$
158	1	Blank	
59	1	Trust Fund Indicator	Possible values:
			0 = Not a trust account
			1 = UTMA/UGMA account
			2 = IOLTA account
			3 = Mortgage escrow account
			4 = Security deposits (incl. Real Estate)
			5 = Other trust/escrow
			6 = Information not available
60	1	Closed Account Indicator	Possible values:
			0 = Open Account
			1 = Closed Account
661	1	Account Balance Indicator	Possible values:
			0 = Not provided
			1 = Average balance (whether daily,
			monthly, etc.)
			2 = Current balance
662	1	Account Update File Indicator	Account Update Files only. Possible values:
			0 = delete (closed account)
			1 = add (new account since last match)
			2 = change (either name/address change)
363-370	8	Date of Birth	CCYYMMDD Default: blanks if not
			available
71-380	10	Blanks	
81-382	2	Account Type	00 = Not Applicable
			01 = Savings Account
			04 = Checking/Demand Deposit Account
			05 = Term Deposit Certificate
			11 = Money Market Account
			12 = IRA/KEOGH
			14 = ERISA Plan Account

16 = Cash Balances
17 = Compound Account
18 = Other

Blanks
9 2nd Payee SSN

420	1	Blank

383-410

411-419

"B" Position	Size	Description
002-007	6	Month and Year
Enter the year a	and month (cent	ury format) the file is generated. For example, April, 1998 would be entered as: "199804."
015-023	9	Payce SSN
Enter the Social	Security Numb	per of the primary owner of the account.
061-160	100	Account Full Legal Title (Optional)
Report the full a	account title of t	he account reported. Some institutions may find this helpful to report trust accounts, or other
titles (i.e. Law C	Office of")	
161	1	Payee Foreign Country Indicator
If the address of	f the payee is in	a foreign country, enter a "1" (one) in this field; otherwise enter blank
162-201	40	1 st Payee Name
Enter the name	of the primary o	owner of the account (preferably surname first) whose Social Security Number (SSN) was
provided in posi	itions 15-23 of t	he "B" Record.
202-241	40	2nd Payee Name
If there are mult	tiple payees, (e.	g., joint owners, partners or spouses), use this field for those names not associated with the
SSN provided in	n positions 12-2	0 of the "B" Record. If none, enter blanks.
242-321	80	1 st Payee Name Address, City, State, Zip Code
Enter the address	ss of the person	whose SSN has been entered in positions 0.15-023. If this does not exist, enter the address of

Enter the address of the person whose SSN has been entered in positions 0 15-023. If this does not exist, enter the address of the second account owner.

322-350	29	Blanks
351-357	7	Account Balance

The account balance is necessary to prevent financial institutions from receiving large numbers of State levies for accounts with insufficient funds. Show the account balance or value in whole dollars only with the sign trailing (positive/negative). For brokerage firms reporting margin accounts, the balance or value is the account holders equity position, or the value of the account less any borrowed amount. For closed accounts, or where the information is unavailable, fill with zeroes. For accounts with balances greater than 9,999,999, enter 9,999,999.

Trust Fund Indicator

The Trust Fund Indicator is necessary for effective State levy service. Enter a single digit (0-6) to indicate whether the account registration indicates it is a trust or escrow account. For closed accounts, a zero may be entered but not a blank.

0 = Not a Trust Account or Closed Account 4 = Security Deposits (incl. Real Estate)

1 = UTMA/UGMA Account 5 = Other Trust/Escrow

2 = IOLTA Account 6 = Information Not Available

3 = Mortgage Escrow Account

Closed Account Indicator 1

Enter "0" if the account is open.

Enter "1" if the account is closed.

361 1 Account Balance Indicator

Enter "0" if the Account Balance to be entered in positions 351-357 has not been provided.

Enter "1" if an average balance is reported.

Enter "2" if a current balance (as of the day the report is created) is provided.

362 1 Account Update File Indicator

For Account Update files only. Those filing Account Tapes will leave this blank.

Enter "0" if this account has been closed.

Enter "1" if this is a new account, opened since the last report filed by the financial institution.

Enter "2" if there is revised account information from the last report filed by the financial institution (changes in address, ownership, etc.).

363-370 8 Date of Birth

Report the date of birth of the account owner in CCYYMMDD format. If not available, enter blanks. Example: August 1, 1970 = 19700801.

371-380 10 Blanks 381-382 2 Account Type

Enter two digits for the code which identifies the type of account. If an IRA or ERISA Plan contains any of the others, identify the account only as an IRA or ERISA Plan. A Compound Account is an investment account where portions of the balance are in differing funds - stock, money market, bonds etc..

00 = Not Applicable 12 = IRA/Keogh Account 01 = Savings Account 14 = ERISA Plan Accounts

04 = Checking/Demand Deposit Account
05 = Term Deposit Certificate
16 = Cash Balances
17 = Compound Account

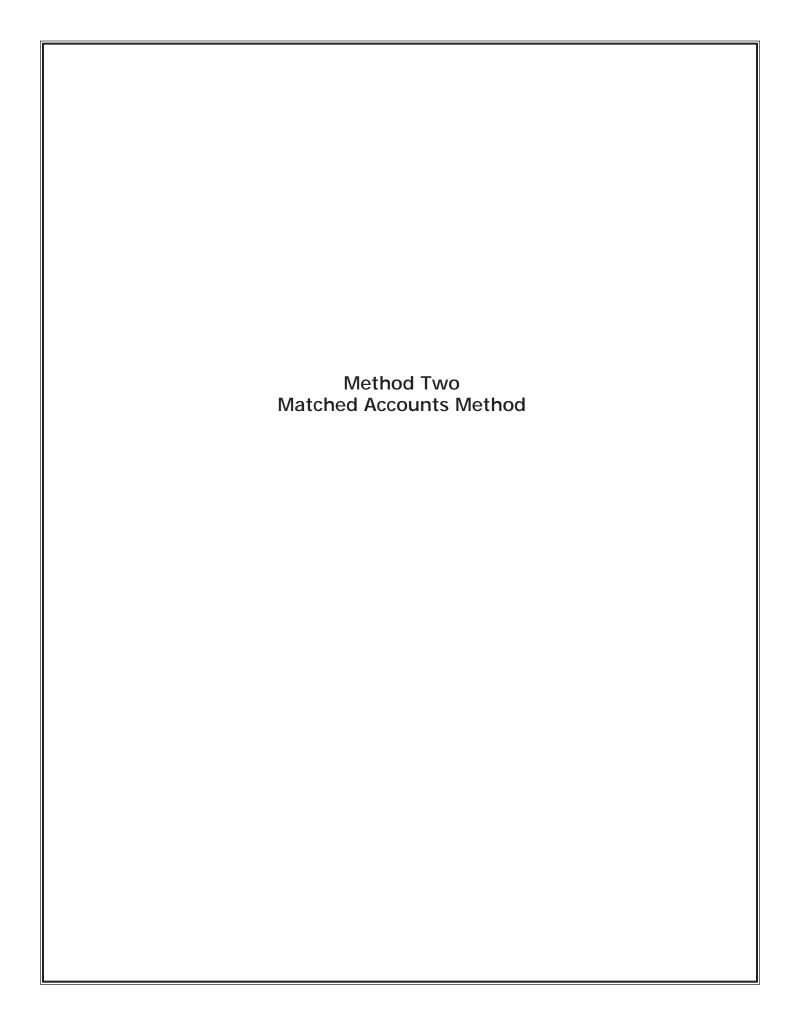
11 = Money Market Account 18 = Other 411-419 9 2nd Payee SSN

Enter the SSN of the second owner of the account. If none, enter blanks.

Method One Totals Record

"T" Record	Size	Description	Comments/Format
001	1	Record Type	Constant "T"
002-010	9	Total Number of Accounts Reported	Numeric, sign trailing
011-019	9	Number of Closed Accounts Reported Account Update Files Only	Numeric, sign trailing;
020-028	9	Constant zero	Numeric, sign trailing
029-037	9	Number of Trust Accounts Reported (All Types)	Numeric, sign trailing
038-046	9	Number of New Accounts Reported	Account Update Files
Only			_
-		Numeric, sign trailing	
047-055	9	Blanks	
056-064	9	Number of Address/Owner Changes Reported	Account Update Files
Only			-
•		Numeric, sign trailing	
065-073	9	Blanks	
074-082	9	Constant zero	Numeric, sign trailing
083-091	9	Total Dollar Amount Reported	Numeric, sign trailing
092-100	9	Total Number of IRAs Reported	Numeric, sign trailing
101-420	320	Filler	

Method One filers should skip to the Combined 1099/Data Match Filing section.



Method Two, The Matched Accounts Method

The Inquiry File: Specifications for Files to be Given to Financial Institutions for Data Matching

Financial Institutions (or their Reporting Agents) electing to perform the matching under Method Two, the Matched Accounts Method, will receive from the State a magnetic media "Inquiry File" containing a list of persons to be matched.

Files submitted by the State to institutions for matching purposes must be matched against all open accounts maintained by the institution and all account owners, including secondary owners. Note that institutions must match this file against accounts not normally considered for 1099 reporting, including non-interest bearing accounts and accounts earning less than \$10.00 in interest or dividends.

Files sent out by the State will likely be those most frequently used for 1099 reporting: IBM 3480 and 3490 tape cartridges or 9-track magnetic tape. Please consult with State for tape parity and density. Inquiry Files will contain only 3 kinds of records:

- "D" A record identifying the year and month the file was created by the State.
- "I" The basic inquiry record, identifying the person to be matched.
- "T" The total record showing the number of inquiry records on this file.

All records will have a length of 99 characters and the records will be blocked in groups of 100 records. These records are further defined below:

"D" Record	Size	Description Comments/Format		
001	1	Record Type Constant "D"		
002-007	6	Year and Month File Generated	CCYYMM	
008	1	Data Match File Indicator	Constant "M"	
009-099	91	Blanks		
"I" Record	Size	Description	Comments/Format	
001	1	Record Type	Constant "I"	
002-010	9	Inquiry Social Security Number		
011-020	10	State Pass-Back Information		
021-040	20	Inquiry Last Name		
041-056	16	Inquiry First Name		
057-071	15	Case Pass-Back Information		
072-076	5	FIPS Code Pass-Back Information		
077-099	23	Additional State Pass-Back Information		
"I" Position	Size	Description		
002-010	9	Inquiry Social Security Number (SSN)		

This is the SSN of the person to be matched. A match is to be reported by the financial institution anytime an account with the SSN indicated on the Inquiry File is found. It is possible that a single SSN will appear more than once on the inquiry tape. These multiple entries will be differentiated by entries in the Case Pass-Back Information (057-071). If a match is found, matches should be reported for each account with each SSN and Case Pass-Back Information.

011-020	10	State Pass-Back Information

This field is a 10-digit alphanumeric (may be blank) entry which has significance to the State in its administration of the Data Match System. This information must be passed back to the State if a match is found. (If this field is blank, a blank is passed back.)

Reporting Burden Notice: Public reporting burden for this collection of information is estimated to average .5 hours per response, including the time for reviewing instructions and maintaining the data needed, and reviewing the collection of information. An agency may not conduct, or sponsor, and a person is not required to respond to a collection of information unless it displays a currently valid OMB control number. OMB Control number 0970-0196, Expiration Date 08/31/2004.

021-040 20 Inquiry Last Name

This alphanumeric field will be left-justified and filled with blanks. If the name to be recorded in this field exceeds 20 characters, it will be continued in positions 041-056. Matches identified by a corresponding SSN should be reported by the financial institution even if the name does not match the inquiry record.

041-056 16 Inquiry First Name.
Left-justified and filled with blanks.

057-071 15 Case Pass-Back Information

This 18-digit alphanumeric field (may be blank) has significance to the State for its Child Support case administration. This field must be passed back to the State if a match is found. (If the ID Suffix is a blank, a blank is passed back.)

072-076 5 FIPS Code Pass-Back Information

This field is a 5-digit alphanumeric field which contains the FIPS code of the State inquiring of the SSN. This information must be passed back to State if a match is found. Financial institutions will use this code to determine which State will receive the account information for the match.

"T" Record	Size	Description Comment/Format	
001	1	Record Type Constant "T"	
002-011	10	Number of Inquiry Records on this file	Numeric, sign trailing
012-099	88	Blanks	

The Inquiry File contains highly confidential data. Therefore all Method Two filers are to return the Inquiry File with their Data Match File.

The Match File: Specifications for Files to be Given to State by Financial Institutions

Method Two "A" Record

"A" Record	Size	Description Comments/Format	

The character "M" (Match Tape) must be entered in position 371. Otherwise, The Matched Accounts "A" Record is nearly identical to the "A" Record found earlier in this specifications document. Please refer to it for filing instructions.

Method Two "B" Record

Once having matched an Inquiry SSN to an account, the financial institution will report account information on the following "B" Record. Be sure to read the note regarding Primary and Secondary SSN reporting at the end of the record description.

"B" Record	Size	Description	Comments/Format
001	1	Record Type Constant "B"	
002-007	6	Year and Month	CCYYMM Inquiry File data (passed back
			from "A" Record, positions 020-025)
008-011	4	Payee Last Name Control	First four characters of last name
012-014	3	Blanks	
015-023	9	Matched SSN	
024-043	20	Payee's Account Number	
044-060	17	Blanks	
061-160	100	Account Full Legal Title	(Optional)
161	1	Matched Name Foreign	
		Country Indicator	"1" = Foreign
162-201	40	Matched Name	-
202-241	40	2nd Payee Name	
242-281	40	Matched Name Street Address	
282-310	29	Matched Name City	
311-312	2	Matched Name State	
313-321	9	Matched Name Zip Code	
322-326	5	FIPS Code Pass-Back Information	FIPS Code Pass-Back Info from "I" Record positions 072-076
327-349	23	Additional State Pass-Back Information	Pass-Back from "I" Record, positions 077-099
350	1	Blank	
351-357	7	Account Balance	Numeric, whole dollars, sign trailing. If
			position $361 = 0$, then zeroes are required.
358	1	Match Flag	The FIN will compare SSN and first four
			characters of last name. Possible values: 0 = unwilling/unable to complete comparison
			1 = did comparison & name/SSN matched
2.50		m . D . M . W	2 = did comparison & name did not match
359	1	Trust Fund Indicator	Possible values:
			0 = Not a trust account
			1 = UTMA/UGMA account
			2 = IOLTA account
			3 = Mortgage escrow account
			4 = Security deposits (incl. Real Estate)
			5 = Other trust/escrow
2.60			6 = Information not available
360	1	Closed Account Indicator	Possible values:
			0 = open
			1 = closed
361	1	Account Balance Indicator	Possible values:
			0 = not provided

			1 = average balance (whether daily, monthly, etc.)2 = current balance
362	1	Blank	
363-370 available	8	Date of Birth	CCYYMMDD Default: zero if not
371-380	10	State Pass-Back Information	
381-382	2	Account Type	00 = Not applicable 01 = Savings account 04 = Checking/demand deposit account 05 = Term deposit certificate 11 = Money market account 12 = IRA/KEOGH 14 = ERISA Plan Account 16 = Cash Balances 17 = Compound Account 18 = Other
383-397	15	Case Pass-Back	Case Pass-Back Information from "I" Record, positions 057-071
398-400	3	Blanks	•
401	1	Payee Indicator	Possible values: 0 = if match is primary and sole account holder 1 = if match is secondary holder 2 = if match is primary, but not sole account holder
402-410	9	Primary SSN	norder
411-419	9	2nd Payee SSN	
420	1	Blank	
'B'' Position	Size	Description	
002-007	6	Year and Month	
Enter the year a	ınd month (ce		example, April, 1998 will be entered as "199804."
	9 security num	Matched SSN aber matched from the State Inquiry Fil	
061-160 Report the full a titles (i.e. Law C		Account Full Legal Title (Option of the account matched. Some institution	nal) ons may find this helpful to report trust accounts, or other
161 If the address o	1 f the payee is	Matched Name Foreign Country in a foreign country, enter a "1" (one)	
	40	Matched Name	er both the first and last name. (See note below).
162-201		n ine State Induity Hile. Re cure to ente	er noin the first and last name (See note below)
	matched from	if the State Inquity 1 he. Be sure to ente	of both the first and last name. (See note below).

Method Two filers having matched an account to the name entered in positions 162-201, will enter the name of any other owner of the account. If none exists, leave blank. (See note below). If the secondary owner has been entered in position 162-201, enter the primary owner name.

242-321

Matched Name Address, City, State, Zip Code.

Enter the address of the Matched Name whose S SN has been entered in positions 0 15-023. If this does not exist, enter the address of the second account owner.

322-326

FIPS Code Pass-Back Information

The FIPS Code Pass-Back Information field supplied by the State on the Inquiry File for matching purposes must be returned along with the account information. If the State file includes multiple records matching the account, submit the account information once for each time the individual appears on the State Inquiry File.

327-349

23

Additional State Pass-Back Information

The Additional State Pass-Back Information field supplied by the State on the Inquiry File for matching purposes must be returned along with the account information. If the State file includes multiple records matching the account, submit the account information once for each time the individual appears on the State file.

351-357

Account Balance

The Account Balance is necessary to prevent financial institutions from receiving large numbers of State levies for accounts with insufficient funds. Show the account balance or value in whole dollars only with the sign trailing (positive/negative). For brokerage firms reporting margin accounts, the balance or value is the account holders equity position, or the value of the account less any borrowed amount. For closed accounts, or where the information is unavailable, fill with zeroes. For accounts with balances greater than 9,999,999, enter 9,999,999.

358

Match Flag

All SSN matches identified by a corresponding SSN should be reported by the institution. An additional comparison of the matched last name to the last name on the Inquiry File may prevent the financial institution from receiving incorrect levies.

Enter "0" if the institution is unable to match the last name.

Enter "1" if the first four letters of the matched last name, and that of the Inquiry File last name are the same.

Enter "2" if the first four letters of the matched last name, and that of the Inquiry File last name are not the same.

359

Trust Fund Indicator

Enter a single digit (0-6) to indicate whether the account registration indicates it is a trust or escrow account. Enter a zero (0) if the account is not registered as a trust or escrow. For closed accounts, a zero may be entered but not a blank.

0 = Not a Trust Account

4 = Security Deposits (incl. Real Estate)

1 = UTMA/UGMA Account 5 = Other Trust/Escrow

2 = IOLTA Account

6 = Information Not Available

3 = Mortgage Escrow Account

360

Closed Account Indicator

Enter "0" if account is open.

Enter "1" if account is closed.

361

Account Balance Indicator

Enter "0" if the Account Balance to be entered in positions 351-357 has not been provided.

Enter "1" if an average balance is reported.

Enter "2" if a current balance (as of the day the report is created) is provided.

363-370

Date of Birth

Report the date of birth of the matched account owner, if known, in CCYYMMDD format, otherwise, enter zeros (0). Example: August 1, 1970 = 19700801.

371-380 10

State Pass-Back Field

The State Pass-Back field supplied on the Inquiry File must be returned along with the account information. If the State file includes multiple records matching the account, submit the account information once for each time the individual appears on the State file.

381-382

Account Type

Enter two digits for the code which identifies the type of account. If an IRA or ERISA Plan contains any of the others, identify the account only as an IRA or ERISA Plan. A Compound Account is an investment account where portions of the balance are in differing funds - stock, money market, bonds etc.

00 = Not Applicable 12 = IRA/Keogh Account

01 = Savings Account 14 = ERISA plan

Accounts

04 = Checking/Demand Deposit Account 16 = Cash Balances 05 = Term Deposit Certificate 17 = Compound Account

11 = Money Market Account 18 = Other

383-397 15

Case Pass-Back Information

The Case Pass-Back field supplied by the State on the Inquiry File must be returned along with the account information. If the State file includes multiple records matching the account, submit the account information once for each time the individual SSN appears on the State file.

401 1 Payee Indicator

Enter "0" if the matched account owner is the sole owner of the account.

Enter "1" if a match is generated against a secondary owner's SSN.

Enter "2" if the matched account is to the primary owner, and there are secondary owners to the same account.

402-410

Primary SSN

If the SSN matched to an account is a secondary owner (and a "1" has been entered in position 401), enter the account's primary-owner SSN (see note below).

411-419

9

2nd Payee SSN

Enter the SSN of the second owner of the account (see note below).

Note for Method Two Filers Regarding Primary and Secondary SSN Matching.

Generally, if there are multiple owners of an account, the Primary Owner is the SSN designated for tax reporting. A Secondary Owner would be any other(s). The following are instructions to clarify the Primary and Secondary owners reporting. All other fields not specified below are to be filled as instructed in the "B" Record layout above.

If an SSN matched from the State Inquiry File is found to be the *Primary Owner* of an account, follow these instructions:

- the Matched SSN is entered in the Matched SSN field in positions 0 15-023
- the Matched Name is entered in the Matched Name field in positions 162-201
- the Secondary Owner's name will be entered in the 2nd Payee Name field in positions 202-241
- if the account owner is the sole owner of the account, enter "0" in the Payee Indicator field in position 401; enter "2" in position 401 if more than one owner exists.
- the Secondary Owner's SSN will be entered in the 2nd Payee SSN in positions 411-419.
- All other fields are to be filled as instructed in the "B" Record layout.

If an SSN from the State Inquiry File is found to be a Secondary Owner of an account, follow these instructions:

- the Matched S SN is entered in the Matched S SN field in positions 0 15-023
- the Matched Name is entered in the Matched Name field in positions 162-201
- the Primary Owner's name will be entered in the 2nd Payee Name field in positions 202-241
- a "1" is entered in the Payee Indicator field in position 401
- the Primary Owner's SSN will be entered in the Primary SSN field in positions 402-410
- All other fields are to be filled as instructed in the "B" Record layout

"T" Record	Size	Description	Comments/Format
001	1	Record Type	Constant "T"
002-010	9	Total Number of Accounts Reported	Numeric, sign trailing
011-019	9	Constant zero	Numeric, sign trailing
020-028	9	Number of Accounts with Match Flags	Numeric, sign trailing
029-037	9	Number of Trust Accounts Reported (All Types)	Numeric, sign trailing
038-046	9	Constant zero	Numeric, sign trailing
047-055	9	Blanks	
056-064	9	Constant zero	Numeric, sign trailing
065-073	9	Blanks	
074-082	9	Total Number of Accounts Compared Against State File	Numeric, sign trailing
083-091	9	Total Dollar Amount Reported	Numeric, sign trailing
092-100	9	Total Number of IRAs Reported	Numeric, sign trailing
101-420	320	Blanks	

"T" Position	Size	Description
002-010	9	Total Number of Accounts Reported
Enter the total n	number of accoun	ts matched to the SSNs on the Inquiry File.
020-028	9	Number of Accounts with Match Flags

Enter the total number of matches identified by SSN and the first four letters of the last name which are reported by the institution (where "B" Record position 358 = 1). This comparison of the matched last name to the last name on the Inquiry File may prevent financial institutions from receiving incorrect levies.

How to Report No Matches Found

Those filing under Method Two may have no matches to report after comparing their accounts against the State Inquiry File. Reporting Agents, and institutions that process Data Match Method Two in-house each have separate No Match directions.

For a Reporting Agent filing reports for more than one institution, follow these instructions:

- a) If the Agent finds **no matches for any institution,** it may file a report by entering "No Matches" on a completed Magnetic Media Transmitter Report. Attach a list containing every institution name, TIN and the total number of accounts compared against the Inquiry File for each.
- b) Agents **reporting both matches and no matches**, must include a **complete "A" and "T" Record** on the Match Tape for every institution it compares against the Inquiry File. Do not omit those institutions with no matches, but enter zeroes

c) Ago	ents reporti	ng for a si	ngle instit	ution may	follow th	e single in	stitution ins	structions be	elow.	
A financial institution that files a Method Two report for itself, and finds no matches after comparing its accounts to the nquiry File, may file a No Match Report by entering "No Matches" on a completed transmittal report. Include the total number of accounts compared against the Inquiry File.										

Combined 1099/Data Match Under Method One Filing

Where permitted, institutions making the election to report under Method One and include Data Match account information with their annual Form 1099 filing must modify their 1099 "A & "B" Records. Because Form 1099 specifications can vary

from state to state, the format below may not be suitable for your institution. You must contact your State for further information on this filing option.

"A" Record Size Description Comments/Format

The character "A" (Account Tape) must be entered in position 371. Otherwise, positions 1-750 are to be filled as required in IRS Publication 1220 for Form 1099.

"B" Record	Size	Description	Comments/Format
001	1	Record Type	Constant "B"
002-005	4	Year	(CCYY)

Positions 6-662 are to be filled as required in IRS Publication 1220. However, the following additional fields must be added to the "B" Record in the positions 663-684, where the IRS permits States to add "Special Data Entries." With the exception of the Account Status Indicator defined below, these fields and their description are found in the complete Method One "B" Record layout, however their location (position numbers) will be different.

663	1	Account Status Indicator	
664-671	8	Account Balance	Whole Dollars Only, Numeric, sign trailing
672	1	Trust Fund Indicator	
673-674	2	Account Type	
675-683	9	2nd Payee SSN	
684	1	Account Balance Indicator	
685-722	38	Blank	
350	1	Account Status Indicator	

Enter "0" if the account is still open.

Enter "1" if the account has been closed.

There are no modifications to be made to the Form 1099 "T" Record.

After filing combined information by the February 28 due date, a Data Match supplemental report will be due April 30. This will include all accounts not included on the 1099 file (i.e. non-interest bearing accounts), and all accounts opened and closed since January 1. An institution may file a complete All Accounts file in place of this supplementary report.

Common Data Match Errors

The State encourages filers to verify the content of their Data Match files to ensure the accuracy of the data. This may eliminate the need for State to return your file for correction. This is especially important to those who have their reports prepared by a Reporting Agent.

Rejected files will be returned to the filing institution with an explanation for the rejection. The institution is to make the appropriate corrections and resubmit the file as soon as possible.

The following were frequently encountered problems experienced by the Massachusetts Department of Revenue in the first year of its Bank Match operation.

• Form 1099 reports submitted in place of Method One Data Match reports.

Although the magnetic media specifications for 1099 and Data Match reporting are similar, a 1099 report cannot be filed in place of a Data Match report as there are important differences. An institution may elect to combine 1099 and Data Match filing, but only after electing to do so on the BMRS-I, Data Match Election Form. Even so, *the 1099file must be modified* as instructed in this Handbook.

Non-interest bearing accounts omitted or excluded.

Although such accounts may be exempt from IRS 1099 reporting, these accounts are not excludable under the laws governing Data Match reporting.

Transmittal Report not included with Data Match tape.

This slows the processing of your tape.


- Transmitter TINXID omitted on Transmittal.
- "A" Record: The institution or money market fund TIN/FID is omitted, positions 007-015.

 Only numerals are to be entered in these positions. Hyphens and blanks between digits are also common errors.

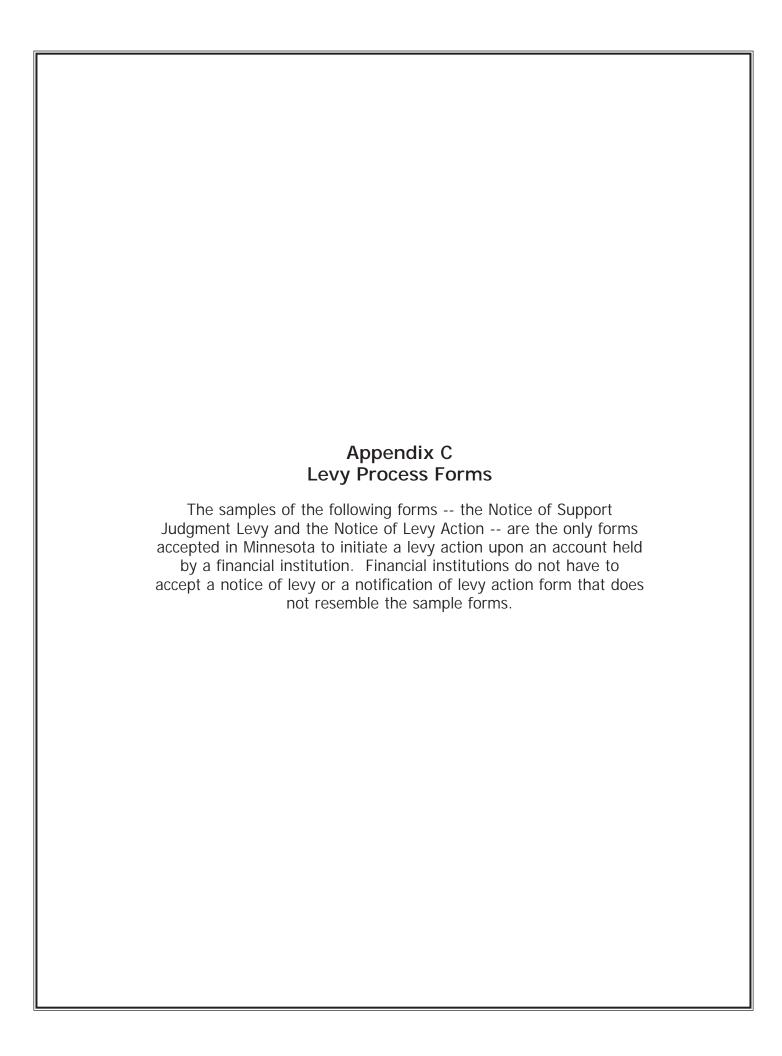
•Levy service mailing address is incorrect or omitted, positions 131-210.

The levy service address may be different from that entered on the IRS 1099 report or the general street address.

"B" Record: Account Balance is omitted, positions 351-357



Minnesota Financial Institution Data Match Change Form Name of Financial Institution______ FEIN/TIN: _____ will receive files from the . 3480 cartridge 3490 cartridge 1.44MB 3.5" diskettes (ASCII) 9-Track Round Reel COM (ASCII) Sickette (ASCII) **Change of Media:** We will receive files from the FIDM program on: We will send files to the FIDM program on: __ 3480 cartridge __ 3490 cartridge __ 1.44MB 3.5" diskettes (ASCII) __ 9-Track Round Reel __ CD ROM (ASCII) __ High Density Diskette (ASCII) __ 4 mm DDS4 tapes __ Other __ Other **Change of Reporting Method:** __ Method One __ Method Two **Change of Institution Contact Information:** Contact Person: Title: Mailing Address: City: _____ State: ____ Zip: ____ Delivery Address (if different): City: _____ State: ____ Zip: ____ Telephone: (_____) _____ Fax: (_____) ____ E-mail Address: **Change of Service Provider Contact Information:** Service Provider: FEIN: Contact Person: Title: Mailing Address: City: _____ State: ____ Zip: ____ Delivery Address (if different): City: _____ State: ____ Zip: ____ (_____) _____ Fax: (_____) ____ Telephone: E-mail Address: All changes are effective 7 days after receipt of written notification by the State of Minnesota FIDM Program. Send this change form, or any other written communication to: Minnesota Financial Institution Data Match Program PO Box 64915 St. Paul, MN 55164-0915 Title Signature Date Comments:



Doc ID:

OFC_NAME_BUS OFC_ADDR_STREET1 OFC_ADDR_STREET2 OFC_ADDR_CSZ

Telephone: OFC_ADDR_BUS_PHONE1_OFC Extn: OFC_ADDR_BUS_PHONE1_EXT_OFC

REC_NAME_FULL
REC_NAME_COF
REC_ADDR_STREET1
REC_ADDR_STREET2
REC_ADDR_CSZ

RE: NCP_NAME_FULL SSN: NCP_SSN_PERSON Case: CAS_ID_CASE

Notice of Levy Action

This information is available in other forms to people with disabilities by contacting us at 651-215-1714, or contact us toll free at 1-800-657-3945, or through the Minnesota Relay Service at 1-800-627-3529 (TTY) or 1-877-627-3848 (speech-to-speech).

Purpose

This notice tells you

- We took action to seize your financial account(s) at <Financial Institution>
- How to contest (challenge) this action
- How you can prevent future levy actions.

Notice

You are at least five times past due in paying your total court-ordered child support, or maintenance payments, or both. You have not obeyed a written payment agreement to pay your monthly support or maintenance payments, or both. Under Minnesota Statute, Chapters 518 and 552, you have met the criteria to have your account seized.

The levy (amount we intend to collect from your account) is \$<Total arrears from FILD>


Exemptions

You must complete and personally serve <county that requested the levy> with the Claim of Exemption form no later than 20 calendar days from the date this notice was postmarked. All or a portion of the funds in your account may be exempt (excused) from a support judgment levy if:

- You are receiving relief based upon need. This includes: Minnesota Family Investment Program (MFIP), Emergency Assistance (EA), General Assistance (GA), General Assistance Medical Care (GAMC), Emergency General Assistance (EGA), Work Readiness, Minnesota Supplemental Aid (MSA), MSA Emergency Assistance (MSA-EA), and Supplemental Security Income (SSI) or
- The earnings are your minor child's.

NOTE: Funds are not exempt solely because they are held in a joint account with a spouse or other person.

NOTE: Filing of exemption will not extend the contest deadline.



How to Contest this Action

If you want to contest the action, you must take all of the following steps within 30 calendar days from the date of this notice:

- File a motion with the court administrator, including in the motion the supposed mistake of fact or the basis for any claim that the funds are exempted from the levy.
- Get a hearing date from the court administrator.
- Personally serve or fax us with a copy of the notice of motion and motion no later than two business days after obtaining a hearing date.

How to Prevent Future Levies

- Pay your child support arrears in *full*.
- Make and comply with a written payment agreement with your county child support agency. The child support agency will consider an agreement only if it will result in both.
 - Up-to-date payments on current support obligations, and
 - Substantial and regular payments on past-due support.

Charges

<Financial institution> will forward your account balance up to the entire the amount you owe listed on the first page. A \$15.00 fee may be added to your child support case as an allowable cost under Minnesota Statute 552.06, subd 2h. A copy of the Notice of Support Judgment Levy that was served upon your financial institution is enclosed.

OFC_NAME_FULL_CWK OFC_TBL_CWK_TITLE OFC_PHONE_CWK TDD: OFC_TDD_PHONE Fax: OFC_FAX_PHONE

Claim of Evamption

Claim of Exemption
To: <public authority=""> <case number=""> <address> <city, state,="" zip=""></city,></address></case></public>
If You Claim an Exemption, Complete the Following Amount of Exemption Claim
☐ I claim <i>all</i> the funds being held are exempt.
☐ I claim <i>some</i> of the funds being held are exempt.
The exempt amount that I claim \$
Basis for Exemption The source of the exempt funds is the following:
If the source is a type of relief based on need, list the case number and county: Case Number: County: Authorization I authorize any agency that has distributed relief to me to disclose to the public authority or its attorney whether or not I am or have been a recipient of relief based on need within the last six months.
OBLIGOR
DATE
Sworn/affirmed before me this day of,
Notary Public

Doc ID:

OFC_NAME_BUS OFC_ADDR_STREET1 OFC_ADDR_STREET2 OFC_ADDR_CSZ

Telephone: OFC ADDR BUS PHONE1 OFC Extn: OFC ADDR BUS PHONE1 EXT OFC

REC_NAME_FULL
REC_NAME_COF
REC_ADDR_STREET1
REC_ADDR_STREET2
REC_ADDR_CSZ

Date:

RE: NCP_NAME_FULL SSN: NCP_SSN_PERSON Case: CAS ID CASE

Notice of Support Judgment Levy

This information is available in other forms to people with disabilities by calling 651-215-1714 or contact us through the Minnesota Relay Service at 1-800-627-3529.

Dear Sir or Madam:

This office is notifying you that NCP_ NAME_FULL is NOT in compliance with a court order for child support and has arrears that are at least five times the amount of the monthly support obligation. The amount of this levy request is: \$<Total Arrears from FILD >.

Based on Minnesota Statutes, Chapters 518 and 552, we request you take immediate action to place a freeze on all accounts up to this amount. Pursuant to Minnesota Statute, you must hold these funds for forty-five (45) days after receiving this notice. If you do not receive further notice informing you to take other actions, you must release the funds to the MINNESOTA CHILD SUPPORT PAYMENT CENTER along with the remittance stub below.

Financial Institution Data Match Payment (FIN)

Return Payment to: MN Child Support Payment Center PO BOX 64978 St. Paul, MN 55164 <EMPLOYER ID from EMDE> Obligor: NCP_NAME_FULL MCI: <NCP MCI>

Arrears Amount: Arrears>

Amount Enclosed I I I I I . I

STATE OF MINNESOTA COUNTY OF <COUNTY> Vs. DISTRICT COURT COURT FILE <#>

<NCP FULL NAME> and, <Financial Institution>

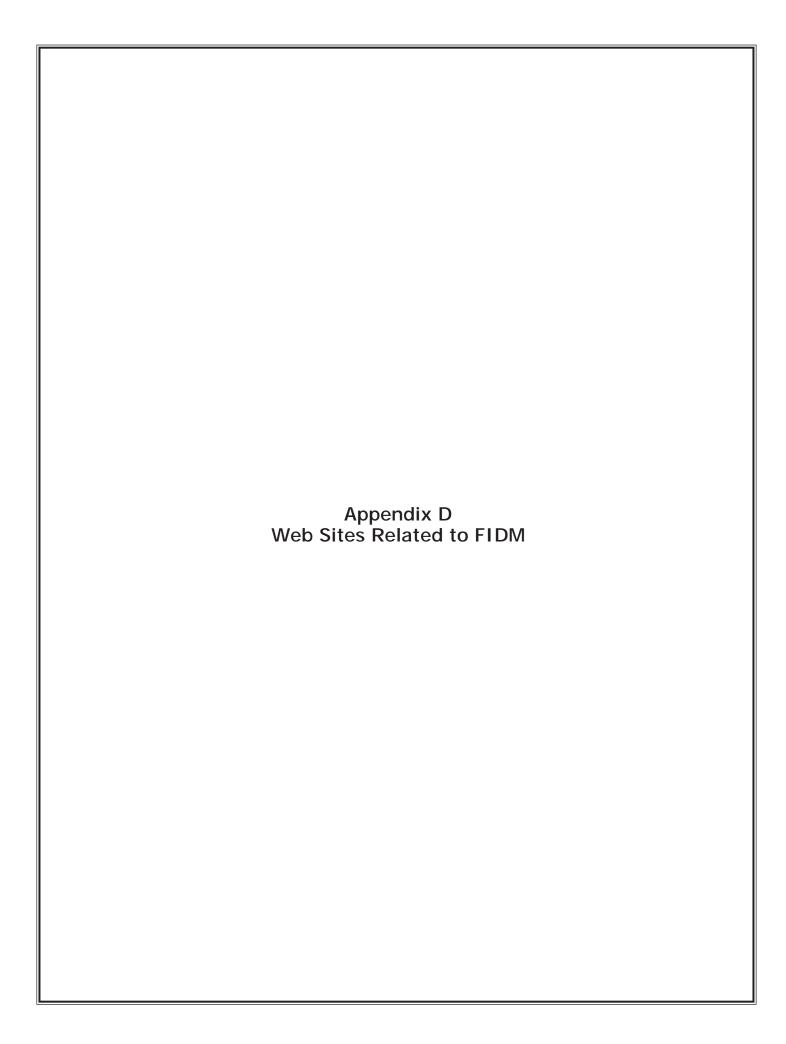
Notice of Support Judgment Levy and Disclosure

PLEASE TAKE NOTICE that pursuant to Minnesota Statutes, Chapters 518 and 552, the undersigned, as representative of the public authority responsible for child support enforcement, makes demand and levies execution upon all money due and owing by you to the judgment debtor for the amount of the judgment specified below. A copy of the notice of support judgment levy is enclosed. The unpaid judgment balance is <\$Total Arrears from FILD>

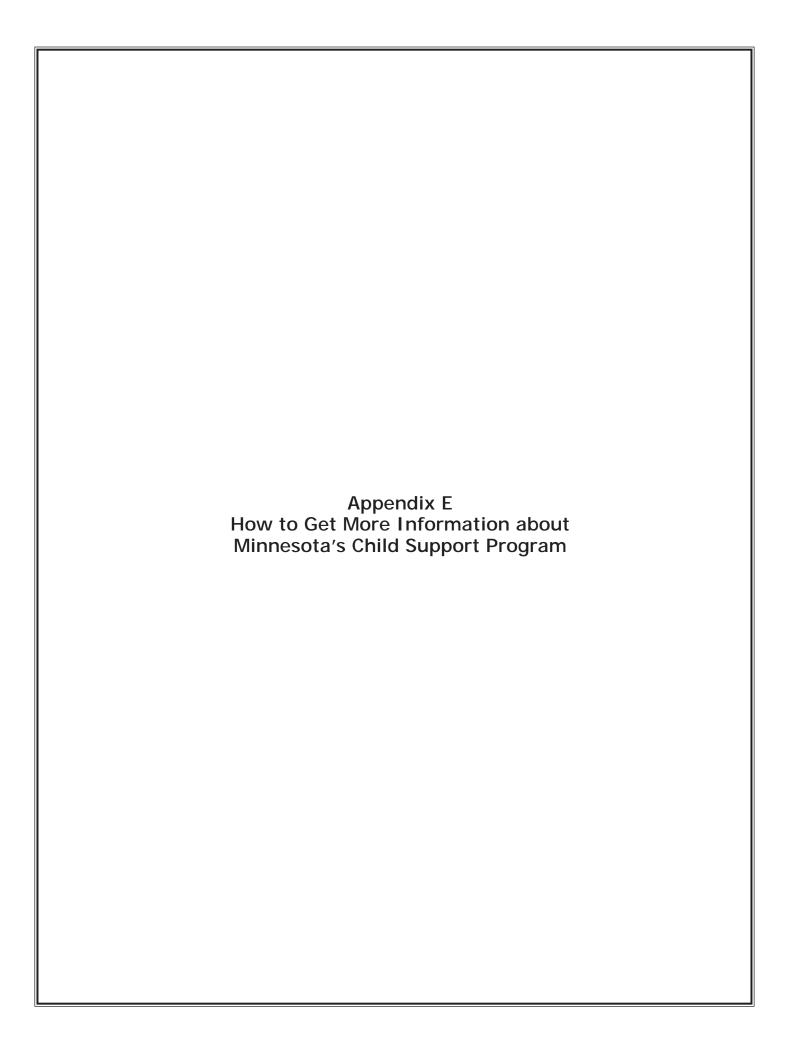
In responding to this levy, you are to complete the attached disclosure form and mail it to the public authority, together with your check payable to the public authority, for the nonexempt amount owed by you to the judgment debtor or for the which you are obligated to the judgment debtor, within the time limits in Chapter 552.

<CHILD SUPPORT OFFICER>
<Address>
<Phone Number>

DISTRICT COURT COURT FILE <#> <County> <NCP FULL NAME> FINANCIAL INSTITUTIONS **EXECUTION DISCLOSURE** and <Financial Institution from FILD> _, ____, the time of service of the execution levy herein, there was due and owing the judgment debtor from the third party the following: (1) Money. Enter on the line below any amounts due and owing the judgment debtor, except earnings, from the third party. (2) Setoff. Enter on the line below the amount of any setoff, defense, lien, or claim which the third party claims against the amount set forth on line (1). State the facts by which the setoff, defense, lien, or claim is claimed. (Any indebtedness to you incurred by the judgment debtor within ten days prior to the receipt of the first execution levy on a debt may not be claimed as setoff, defense, lien, or claim against the amount set forth on line (1)). (3) Exemption. Financial institutions shall not complete this line. Enter on the line below any amounts of property claimed by the judgment debtor to be exempt from execution. Adverse Interest. Enter on the line below any amounts claimed by other persons by reason of ownership or interest in the judgment debtor's property. (5) Enter on the line below the total of lines (2), (3), and (4). (6) Enter on the line below the difference obtained (never less than zero when line (5) is subtracted from the amount on line (1)). (7) Enter on the line below 100 percent of the amount of the public authority's claim which remains unpaid. (8) Enter on the line below the lesser of line (6) and line (7). You are instructed to remit this amount only if it is \$10.00 or more.



Vou will	need to have Adobe Asymbot Deeden installed on your computer to read several
	need to have Adobe Acrobat Reader installed on your computer to read several ocuments that are available at these web sites.
	FIDM web site: http://www.MN-childsupport-datamatch.org
	This is Minnesota's Financial Institution Data Match program's web site.
	OCSE's FIDM web site:
	http://www.acf.dhhs.gov/programs/cse/fct/fidm/index.htm
	This is the federal Office of Child Support Enforcement's FIDM web site. It contains a variety of documents including the Financial Institution Data Match Handbook and the Multistate Election Form.
	Data Match Handbook and the Muldstate Election Porni.



General Information:

(651) 296-2542 (metro) or (800) 657-3954

or

Visit the Minnesota Department of Human Services web site at www.dhs.state.mn.us/ecs/program/csed